Uniform Mitigation Verification Inspection Form

Maintain a copy of this form and any documentation provided with the insurance policy

Inspection Date: 2/6/24							
Owner Information							
Owner Name:				Contact Person:			
Addre	ss:2967-2977 ELDER CT			Home Phone:			
City:P	ALM HARBOR	Zip:	34684	Work Phone:			
	y:PINELLAS			Cell Phone:			
	nce Company:			Policy #:			
Year o	f Home: 1983	# of Stories: 1		Email:			
NOTE: Any documentation used in validating the compliance or existence of each construction or mitigation attribute must accompany this form. At least one photograph must accompany this form to validate each attribute marked in questions 3 though 7. The insurer may ask additional questions regarding the mitigated feature(s) verified on this form.							
	ilding Code: Was the structure b HVHZ (Miami-Dade or Broward	l counties), South Florid	a Building Code (SFE	3C-94)?			
	A. Built in compliance with the a date after 3/1/2002: Building I				mit application with		
	B. For the HVHZ Only: Built in provide a permit application with						
V	C. Unknown or does not meet the	ne requirements of Answ	er "A" or "B"				
OF	of Covering: Select all roof cover Year of Original Installation/Reporting identified.						
COV		Permit Application Date	FBC or MDC Product Approval #	Year of Original Installation or Replacement	No Information Provided for Compliance		
	☑ 1. Asphalt/Fiberglass Shingle	01,02,24		2024			
	2. Concrete/Clay Tile						
	-						
							
	-				_		
A. All roof coverings listed above meet the FBC with a FBC or Miami-Dade Product Approval listing current at time of installation OR have a roofing permit application date on or after 3/1/02 OR the roof is original and built in 2004 or later.					rent at time of a 2004 or later.		
	B. All roof coverings have a Mirroofing permit application after						
	C. One or more roof coverings of	•		or "B".			
	D. No roof coverings meet the re	equirements of Answer '	'A" or "B".				
3. Ro	of Deck Attachment: What is the	e weakest form of roof d	eck attachment?				
 A. Plywood/Oriented strand board (OSB) roof sheathing attached to the roof truss/rafter (spaced a maximum of 24" by staples or 6d nails spaced at 6" along the edge and 12" in the fieldOR- Batten decking supporting wood shak shinglesOR- Any system of screws, nails, adhesives, other deck fastening system or truss/rafter spacing that has an mean uplift less than that required for Options B or C below. B. Plywood/OSB roof sheathing with a minimum thickness of 7/16"inch attached to the roof truss/rafter (spaced a maximum of 12" inches o.c.) by 8d common nails spaced a maximum of 12" inches in the fieldOR- Any system of screws, nails, other deck fastening system or truss/rafter spacing that is shown to have an equivalent or greater resistance 8d nai maximum of 12 inches in the field or has a mean uplift resistance of at least 103 psf. 					wood shakes or wood		
					ews, nails, adhesives,		
	24"inches o.c.) by 8d common nails spaced a maximum of 6" inches in the fieldOR- Dimensional lumber/Tongue & Grood decking with a minimum of 2 nails per board (or 1 nail per board if each board is equal to or less than 6 inches in width)Ol Any system of screws, nails, adhesives, other deck fastening system or truss/rafter spacing that is shown to have an equivale						
Inspectors Initials SB Property Address 2967-2977 ELDER CT, PALM HARBOR, FL, 34684							

*This verification form is valid for up to five (5) years provided no material changes have been made to the structure. OIR-B1-1802 (Rev. 01/12) Adopted by Rule 69O-170.0155 Page 1 of 4

	or greater resistance than 8d common nails spaced a maximum of 6 inches in the field or has a mean uplift resistance of at least 182 psf.					
		_ •				
			ed Concrete Roof Beek.			
			or unidentified.			
		G. No attic a				
4.	5 fe	eet of the insid	tachment: What is the <u>WEAKEST</u> roof to wall connection? (Do not include attachment of hip/valley jacks within le or outside corner of the roof in determination of WEAKEST type)			
		A. Toe Nails				
			Truss/rafter anchored to top plate of wall using nails driven at an angle through the truss/rafter and attached to the top plate of the wall, or			
			Metal connectors that do not meet the minimal conditions or requirements of B, C, or D			
	Mir	nimal conditi	ons to qualify for categories B, C, or D. All visible metal connectors are:			
		V	Secured to truss/rafter with a minimum of three (3) nails, and			
			Attached to the wall top plate of the wall framing, or embedded in the bond beam, with less than a ½" gap from the blocking or truss/rafter and blocked no more than 1.5" of the truss/rafter, and free of visible severe corrosion.			
	V	B. Clips				
		V	Metal connectors that do not wrap over the top of the truss/rafter, or			
			Metal connectors with a minimum of 1 strap that wraps over the top of the truss/rafter and does not meet the nail position requirements of C or D, but is secured with a minimum of 3 nails.			
		C. Single W				
			Metal connectors consisting of a single strap that wraps over the top of the truss/rafter and is secured with a minimum of 2 nails on the front side and a minimum of 1 nail on the opposing side.			
		D. Double V	Vraps			
			Metal Connectors consisting of 2 separate straps that are attached to the wall frame, or embedded in the bond beam, on either side of the truss/rafter where each strap wraps over the top of the truss/rafter and is secured with a minimum of 2 nails on the front side, and a minimum of 1 nail on the opposing side, or			
			Metal connectors consisting of a single strap that wraps over the top of the truss/rafter, is secured to the wall on both sides, and is secured to the top plate with a minimum of three nails on each side.			
		E. Structura	Anchor bolts structurally connected or reinforced concrete roof.			
		F. Other: _				
		G. Unknown	n or unidentified			
		H. No attic a	access			
5.			What is the roof shape? (Do not consider roofs of porches or carports that are attached only to the fascia or wall of over unenclosed space in the determination of roof perimeter or roof area for roof geometry classification).			
		A. Hip Roof	Hip roof with no other roof shapes greater than 10% of the total roof system perimeter.			
		B. Flat Roof	Total length of non-hip features: 638 feet; Total roof system perimeter: feet			
			less than 2:12. Roof area with slope less than 2:12 sq ft; Total roof areasq ft			
	9	C. Other Ro	of Any roof that does not qualify as either (A) or (B) above.			
6.	<u>Sec</u> □	A. SWR (also sheathing dwelling	er Resistance (SWR): (standard underlayments or hot-mopped felts do not qualify as an SWR) so called Sealed Roof Deck) Self-adhering polymer modified-bitumen roofing underlayment applied directly to the g or foam adhesive SWR barrier (not foamed-on insulation) applied as a supplemental means to protect the from water intrusion in the event of roof covering loss.			
		B. No SWR				
		C. Unknowi	n or undetermined.			
Ins	spec	tors Initials <u>S</u>	Property Address 2967-2977 ELDER CT, PALM HARBOR, FL, 34684			

^{*}This verification form is valid for up to five (5) years provided no material changes have been made to the structure or inaccuracies found on the form.

7. <u>Opening Protection</u>: What is the <u>weakest</u> form of wind borne debris protection installed on the structure? **First**, use the table to determine the weakest form of protection for each category of opening. **Second**, (a) check one answer below (A, B, C, N, or X) based upon the lowest protection level for ALL Glazed openings **and** (b) check the protection level for all Non-Glazed openings (.1, .2, or .3) as applicable.

Opening Protection Level Chart Place an "X" in each row to identify all forms of protection in use for each opening type. Check only one answer below (A thru X), based on the weakest form of protection (lowest row) for any of the Glazed openings and indicate the weakest form of protection (lowest row) for Non-Glazed openings.		Glazed Openings			Non-Glazed Openings		
		Windows or Entry Doors	Garage Doors	Skylights	Glass Block	Entry Doors	Garage Doors
N/A	Not Applicable- there are no openings of this type on the structure		N/A	N/A	N/A		
Α	Verified cyclic pressure & large missile (9-lb for windows doors/4.5 lb for skylights)						
В	Verified cyclic pressure & large missile (4-8 lb for windows doors/2 lb for skylights)						
С	Verified plywood/OSB meeting Table 1609.1.2 of the FBC 2007						
D	Verified Non-Glazed Entry or Garage doors indicating compliance with ASTM E 330, ANSI/DASMA 108, or PA/TAS 202 for wind pressure resistance						
N	Opening Protection products that appear to be A or B but are not verified						
IN	Other protective coverings that cannot be identified as A, B, or C						
Х	No Windborne Debris Protection	Х				Χ	Х

A. Exterior Openings Cyclic Pressure and 9-lb Large Missile (4.5 lb for skylights only) All Glazed openings are protected a
a minimum, with impact resistant coverings or products listed as wind borne debris protection devices in the product approval
system of the State of Florida or Miami-Dade County and meet the requirements of one of the following for "Cyclic Pressure
and Large Missile Impact" (Level A in the table above).

- Miami-Dade County PA 201, 202, and 203
- Florida Building Code Testing Application Standard (TAS) 201, 202, and 203

A.1 All Non-Glazed openings classified as A in the table above, or no Non-Glazed openings exist

- American Society for Testing and Materials (ASTM) E 1886 and ASTM E 1996
- Southern Standards Technical Document (SSTD) 12
- For Skylights Only: ASTM E 1886 and ASTM E 1996
- For Garage Doors Only: ANSI/DASMA 115

П

in the table above

A.2 One or More Non-Glazed openings classified as Level D in the table above, and no Non-Glazed openings classified as Level B, C, N, or X in the table above
A.3 One or More Non-Glazed Openings is classified as Level B, C, N, or X in the table above
B. Exterior Opening Protection- Cyclic Pressure and 4 to 8-lb Large Missile (2-4.5 lb for skylights only) All Glazed openings are protected, at a minimum, with impact resistant coverings or products listed as windborne debris protection devices in the product approval system of the State of Florida or Miami-Dade County and meet the requirements of one of the following
for "Cyclic Pressure and Large Missile Impact" (Level B in the table above):
● ASTM E 1886 <u>and</u> ASTM E 1996 (Large Missile – 4.5 lb.)
• SSTD 12 (Large Missile – 4 lb. to 8 lb.)
• For Skylights Only: ASTM E 1886 <u>and</u> ASTM E 1996 (Large Missile - 2 to 4.5 lb.)
B.1 All Non-Glazed openings classified as A or B in the table above, or no Non-Glazed openings exist
B.2 One or More Non-Glazed openings classified as Level D in the table above, and no Non-Glazed openings classified as Level C, N, or X

□ B.3 One or More Non-Glazed openings is classified as Level C, N, or X in the table above
 □ C. Exterior Opening Protection- Wood Structural Panels meeting FBC 2007 All Glazed openings are covered with plywood/OSB meeting the requirements of Table 1609.1.2 of the FBC 2007 (Level C in the table above).
 □ C.1 All Non-Glazed openings classified as A, B, or C in the table above, or no Non-Glazed openings exist
 □ C.2 One or More Non-Glazed openings classified as Level D in the table above, and no Non-Glazed openings classified as Level N or X in the table above
 □ C.3 One or More Non-Glazed openings is classified as Level N or X in the table above

SB	2967-2977 ELDER CT, PALM HARBOR, FL, 34684	Ļ
Inspectors Initials	Property Address	

^{*}This verification form is valid for up to five (5) years provided no material changes have been made to the structure or inaccuracies found on the form.

	quirements of Answer "A", "B", or C" or s	Atation) All Glazed openings are protected with systems that appear to meet Answer "A" or "B"				
☐ N.1 All Non-Glazed openings classified as	<u> </u>					
_	N.2 One or More Non-Glazed openings classified as Level D in the table above, and no Non-Glazed openings classified as Level X in the					
☐ N.3 One or More Non-Glazed openings is	classified as Level X in the table above					
☑ X. None or Some Glazed Openings Or	ne or more Glazed openings classified and	Level X in the table above.				
	TIONS MUST BE CERTIFIED BY A QUA a Statutes, provides a listing of individual					
Qualified Inspector Name: Shaun Bernstein	License Type: Building	License or Certificate #: CBC1250088				
Inspection Company:	Building	Phone:				
Sunshine Builders of Tampa LLC		813-971-5003				
Qualified Inspector – I hold an active	<u> </u>					
Home inspector licensed under Section 468.83 training approved by the Construction Industry	Licensing Board and completion of a proficien					
Building code inspector certified under Section						
General, building or residential contractor licen						
Professional engineer licensed under Section 4	,					
Professional architect licensed under Section 48						
Any other individual or entity recognized by th verification form pursuant to Section 627.711(2)		tions to properly complete a uniform mitigation				
Individuals other than licensed contractors l	licensed under Section 489.111, Florida	Statutes, or professional engineer licensed				
under Section 471.015, Florida Statutes, mus						
Licensees under s.471.015 or s.489.111 may a experience to conduct a mitigation verification		ses the requisite skill, knowledge, and				
Chaum Damastain	<u></u>					
	fied inspector and I personally perform	ed the inspection or (licensed				
(print name) contractors and professional engineers only)) perform the inspection e of inspector)				
and I agree to be responsible for his/her wo	•	e of inspector)				
Qualified Inspector Signature: Shaun Ber						
An individual or entity who knowingly or th	rough gross negligence provides a false	or fraudulent mitigation verification form is				
subject to investigation by the Florida Divisi						
appropriate licensing agency or to criminal						
certifies this form shall be directly liable for performed the inspection.	the misconduct of employees as if the a	uthorized mitigation inspector personally				
Homeowner to complete: I certify that the	named Qualified Inspector or his or her er	nnlovee did perform an inspection of the				
Homeowner to complete: I certify that the named Qualified Inspector or his or her employee did perform an inspection of the residence identified on this form and that proof of identification was provided to me or my Authorized Representative.						
Signature: Date:						
An individual or entity who knowingly provides or utters a false or fraudulent mitigation verification form with the intent to obtain or receive a discount on an insurance premium to which the individual or entity is not entitled commits a misdemeanor						
of the first degree. (Section 627.711(7), Florid	(ta Statutes)					
The definitions on this form are for inspection purposes only and cannot be used to certify any product or construction feature as offering protection from hurricanes.						
Inspectors Initials SB Property Address 2967-2977 ELDER CT, PALM HARBOR, FL, 34684						
*This verification form is valid for up to five (5) years provided no material changes have been made to the structure or inaccuracies found on the form.						

Shaun Bernstein

Watertight Roofing Services 2/9/2024 | 35 Photos



2967-2977 Elder Court

Section 1



Project: STRATHMORE GATE-2967-2977 ELDER CT / 2310-5006567-01

Date: 2/6/2024, 1:45pm Creator: Lucio Roofer



Project: STRATHMORE GATE-2967-2977 ELDER CT / 2310-5006567-01

Date: 2/6/2024, 1:46pm Creator: Lucio Roofer

3



Project: STRATHMORE GATE-2967-2977 ELDER CT / 2310-5006567-01

Date: 2/8/2024, 2:34pm Creator: Hector Reyes

4



Project: STRATHMORE GATE-2967-2977 ELDER CT / 2310-5006567-01

Date: 2/8/2024, 2:34pm Creator: Hector Reyes

5



Project: STRATHMORE GATE-2967-2977 ELDER CT / 2310-5006567-01

Date: 2/8/2024, 2:34pm Creator: Hector Reyes

6



Project: STRATHMORE GATE-2967-2977 ELDER CT / 2310-5006567-01

Date: 2/8/2024, 2:34pm Creator: Hector Reyes

7



Project: STRATHMORE GATE-2967-2977 ELDER CT / 2310-5006567-01

Date: 2/8/2024, 2:34pm Creator: Hector Reyes

8



Project: STRATHMORE GATE-2967-2977 ELDER CT / 2310-5006567-01

Date: 2/8/2024, 2:35pm Creator: Hector Reyes

9



Project: STRATHMORE GATE-2967-2977 ELDER CT / 2310-5006567-01

Date: 2/8/2024, 2:43pm Creator: Hector Reyes

10



Project: STRATHMORE GATE-2967-2977 ELDER CT / 2310-5006567-01

Date: 2/8/2024, 2:43pm Creator: Hector Reyes

11



Project: STRATHMORE GATE-2967-2977 ELDER CT / 2310-5006567-01

Date: 2/8/2024, 2:44pm Creator: Hector Reyes

12



Project: STRATHMORE GATE-2967-2977 ELDER CT / 2310-5006567-01

Date: 2/8/2024, 2:44pm Creator: Hector Reyes

13



Project: STRATHMORE GATE-2967-2977 ELDER CT / 2310-5006567-01

Date: 2/8/2024, 2:44pm Creator: Hector Reyes

14



Project: STRATHMORE GATE-2967-2977 ELDER CT / 2310-5006567-01

Date: 2/8/2024, 2:45pm Creator: Hector Reyes


15



Project: STRATHMORE GATE-2967-2977 ELDER CT / 2310-5006567-01

Date: 2/8/2024, 2:46pm Creator: Hector Reyes

16



Project: STRATHMORE GATE-2967-2977 ELDER CT / 2310-5006567-01

Date: 2/8/2024, 2:46pm Creator: Hector Reyes





Project: STRATHMORE GATE-2967-2977 ELDER CT / 2310-5006567-01

Date: 2/8/2024, 2:47pm Creator: Hector Reyes

18



Project: STRATHMORE GATE-2967-2977 ELDER CT / 2310-5006567-01

Date: 2/8/2024, 3:32pm Creator: Hector Reyes

19



Project: STRATHMORE GATE - 2967 - 2977 ELDER CT / 2310 - 5006567 - 01

Date: 2/8/2024, 3:33pm Creator: Hector Reyes


20



Project: STRATHMORE GATE-2967-2977 ELDER CT / 2310-5006567-01

Date: 2/8/2024, 3:33pm Creator: Hector Reyes

21



Project: STRATHMORE GATE-2967-2977 ELDER CT / 2310-5006567-01

Date: 2/8/2024, 3:33pm Creator: Hector Reyes

22



Project: STRATHMORE GATE-2967-2977 ELDER CT / 2310-5006567-01

Date: 2/8/2024, 3:33pm Creator: Hector Reyes

23



Project: STRATHMORE GATE-2967-2977 ELDER CT / 2310-5006567-01

Date: 2/8/2024, 3:33pm Creator: Hector Reyes

24



Project: STRATHMORE GATE-2967-2977 ELDER CT / 2310-5006567-01

Date: 2/8/2024, 3:33pm Creator: Hector Reyes


25



Project: STRATHMORE GATE-2967-2977 ELDER CT / 2310-5006567-01

Date: 2/8/2024, 3:34pm Creator: Hector Reyes


26



Project: STRATHMORE GATE-2967-2977 ELDER CT / 2310-5006567-01

Date: 2/8/2024, 3:34pm Creator: Hector Reyes

27



Project: STRATHMORE GATE-2967-2977 ELDER CT / 2310-5006567-01

Date: 2/8/2024, 3:35pm Creator: Hector Reyes

28



Project: STRATHMORE GATE-2967-2977 ELDER CT / 2310-5006567-01

Date: 2/8/2024, 3:35pm Creator: Hector Reyes

29



Project: STRATHMORE GATE-2967-2977 ELDER CT / 2310-5006567-01

Date: 2/8/2024, 3:36pm Creator: Hector Reyes

30



Project: STRATHMORE GATE-2967-2977 ELDER CT / 2310-5006567-01

Date: 2/8/2024, 3:36pm Creator: Hector Reyes

31



Project: STRATHMORE GATE - 2967 - 2977 ELDER CT / 2310 - 5006567 - 01

Date: 2/8/2024, 3:36pm Creator: Hector Reyes

32



Project: STRATHMORE GATE-2967-2977 ELDER CT / 2310-5006567-01

Date: 2/8/2024, 3:38pm Creator: Hector Reyes

33



Project: STRATHMORE GATE-2967-2977 ELDER CT / 2310-5006567-01

Date: 2/8/2024, 3:38pm Creator: Hector Reyes


34



Project: STRATHMORE GATE-2967-2977 ELDER CT / 2310-5006567-01

Date: 2/8/2024, 3:38pm Creator: Hector Reyes

35



Project: STRATHMORE GATE - 2967 - 2977 ELDER CT / 2310 - 5006567 - 01

Date: 2/8/2024, 3:38pm Creator: Hector Reyes